

# MATERIALS AND ACCESSORIES FOR ELEVATOR CAR INTERIORS

This catalog presents our full selection of elevator car interior materials and accessories.

All the options included in our offering are designed to be both visually appealing and functional. This catalog also includes accessories for ensuring compliance with elevator accessibility and vandal-resistance codes.

The materials and accessories presented in this catalog are available for KONE NanoSpace™ DX and KONE MonoSpace® Upgrade DX.

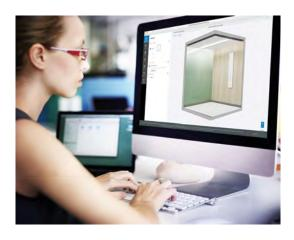
Wall finishes3Floors4Skirting4Door and car front wall materials5Ceilings6Standard mirrors7Accessories7Handrails7Seats7Tenant directories and media screens7

Whatever type of building you're developing, we have a solution to fit your design, budget, and building-use requirements.



# **BUILD SMARTER**

Take advantage of our new planning tools to help you save time, make the right decisions, and plan your elevator car interior down to the very last detail.



# KONE CAR DESIGNER

Check out our themed design directions or create your own unique car interior by combining materials, lighting, and accessories, then bring your vision to life with 3D modeling.

# KONE CAR DESIGNER MOBILE APP

Bring your elevator car designs to life with immersive virtual, mixed, and augmented reality experiences to use in client showcases.

# TRY OUR PLANNING TOOLS



NL



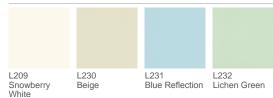
www.kone.be/nl/tools-downloads/

w kone he/fr/outils

www.kone.be/fr/outils-et-telechargement/

# ATTRACTIVE, DURABLE WALL FINISHES

#### STANDARD LAMINATE






### WOOD AND STONE



### **SMART-SURFACE LAMINATE**



- \* Not available for KONE MonoSpace® Upgrade DX. 
  \*\* Not available for KONE NanoSpace™ DX.
- E Extended lead time

# BRUSHED STAINLESS STEEL







Carbon black Copper Gold (Anti-fingerprint)

CG

## ETCHED STAINLESS STEEL



ES10 Circulus



SATIN STEEL

SS7 Satin Steel (Anti-fingerprint)

ZINC-COATED

# TEXTURED STAINLESS STEEL




TS1 Flemish Linen

# STEEL


Local paint or decorative panels

# WALL PROFILES









# **FLOORS**

There are several flooring options to choose from, including composite stone for long-lasting durability even under heavy use.

# RUBBER







RC32 Beige Gray



RC33 Granite Gray



RC34 Accent Green

COMPOSITE STONE / CERAMIC



White Marble



SF42 Gray Granite Beige Chalk

# ECO-FLOOR



Natural Oak

# **SKIRTING**



F - Asturias Satin \*
F1 – Asturias Satin \*\*
A – Acid Proof \*



CB - Carbon Black (Anti-fingerprint) \*\*



F - Asturias Satin \*\*\*



CB - Carbon Black \*\*\*
(Anti-fingerprint)

- \* Only for KONE MonoSpace® 700 DX

  \*\* Only for KONE MonoSpace® 500 DX with standard car size

  \*\*\*Only for KONE NanoSpace™ DX

E Extended lead time

# DOOR AND CAR FRONT WALL MATERIALS

Create a seamless look and feel by matching the elevator door finish with the car interior and landing entrances.

# **BRUSHED STAINLESS STEEL**



Acid Proof



Gold






Shangri-La

SS7 \* Satin Steel Carbon Black (Anti-fingerprint) (Anti-fingerprint)

**TEXTURED STEEL** 



Flemish Linen Scottish Quad

**ETCHED** STAINLESS STEEL



ES10 \* Circulus

**PAINTED STEEL** 



Custom RAL color \*\*

## ZINC-COATED STEEL



Local paint or decorative panels

MIRROR POLISHED STAINLESS STEEL



Murano Mirror

GLASS



TW1 Glass






Frame



- Not available for KONE NanoSpace™ DX
- \*\* Available in door but not front wall
- E Extended lead time



# **CEILINGS**

Our extensive range of ceilings is complemented by attractive lighting suitable for different environments.

# STANDARD CEILINGS



CL80 / CL80V \*

Finish: Cottongrass White (P63) Asturias Satin (F) Lighting: LED spots




CL81 Finish:

CL96 / CL96V \*

Asturias Satin (F) Carbon Black(CB) Lighting: LED spots (black)

# **FINISHES**



P63 Cottongrass White Painted Steel

L209 Snowberry White laminate



Asturias Satin Brushed Stainless Steel



CB Carbon Black Brushed Stainless Steel (Anti-fingerprint)



Murano Mirror Polished Stainless Steel



CL82

Cottongrass White (P63) Asturias Satin (F) Murano Mirror (H)

Lighting: Directed LED Spots Colored spot reflector in white, yellow, or blue



RL16 Snowberry White (L209) Lighting: LED spots

RL20

Snowberry white (L209) Finish: Lighting: LED Light

Finish: Cottongrass White (P63) Asturias Satin (F)
Lighting: LED PCB



CL109 \*

Finish: Cottongrass White (P63) Asturias Satin (F)
Lighting: LED PCB

Not available for KONE NanoSpace™ DX



# STANDARD MIRRORS

Mirrors are a great way to add a feeling of space and reflect key design elements inside the car.





MR1 Partial width, mid height



MR1 \* Partial width, partial height



MR1 \* Full width, partial height

# **ACCESSORIES**

Add the finishing touches with our wide range of accessories, including handrails with an anti-microbial coating that improve elevator hygiene by helping to prevent the spread of germs.

# **HANDRAILS**







HR64 P70

#### **FINISHES**



Asturias Satin Brushed Stainless Steel



P70 Carbon Black Brushed Stainless Steel (Anti-fingerprint, Anti-microbial, Anti-microscratch)

# TENANT DIRECTORIES AND MEDIA SCREENS

# TENANT DIRECTORIES



Materials: Brushed stainless steel base Tempered glass door Brushed or polished aluminum The tenant directory is completely customizable and can be easily updated according to your needs.

Directories can be installed either vertically or horizontally.

#### Sizes:

KONE NanoSpace DX KONE MonoSpace Upgrade DX







TD3

# **KONE MEDIASCREENS**



and other users of buildings. The screens are installed on the elevator wall and come with the online KONE Information 300 service, a powerful and easy-to-use solution for sharing and scheduling content. Please ask your KONE representative for further details.

MediaScreens take the pain out of communicating with tenants

15" LCD display Surface mounted

# SEATS



L234 \* Granite Gray (triangle single)

Note: (triangle single) C-process required

#### Note

\* Not available for KONE NanoSpace™ DX

E Extended lead time



KONE provides innovative and eco-efficient solutions for elevators, escalators, automatic building doors and the systems that integrate them with today's intelligent buildings.

We support our customers every step of the way; from design, manufacturing and installation to maintenance and modernization. KONE is a global leader in helping our customers manage the smooth flow of people and goods throughout their buildings.

Our commitment to customers is present in all KONE solutions. This makes us a reliable partner throughout the life cycle of the building. We challenge the conventional wisdom of the industry. We are fast, flexible, and we have a well-deserved reputation as a technology leader, with such innovations as KONE MonoSpace® DX, KONE NanoSpace<sup>™</sup> and KONE UltraRope<sup>®</sup>.

KONE employs close to 57,000 dedicated experts to serve you globally and locally.

#### KONE BELGIUM & LUXEMBOURG

Belgium office Koning Albert II-laan 4 bus 9 Boulevard Roi Albert II 4 boîte 9 1000 Brussels Belgium

Tel. +32 730 92 11

www.kone.be

Luxembourg office Rue du Commerce 18 3895 Foetz Luxembourg Tel. +352 455 16 01

www.kone.lu

This publication is for general informational purposes only and we reserve the right at any time to alter the product design and specifications. No statement this publication contains shall be construed as a warranty or condition, express or implied, as to any product, its fitness for any particular purpose, merchantability, quality or representation of the terms of any purchase agreement. Minor differences between printed and actual colors may exist. KONÉ MonoSpace® DX, KONE EcoDisc®, KONE Care® and People Flow® are registered trademarks of KONE Corporation. Copyright © 2020 KONE Corporation.